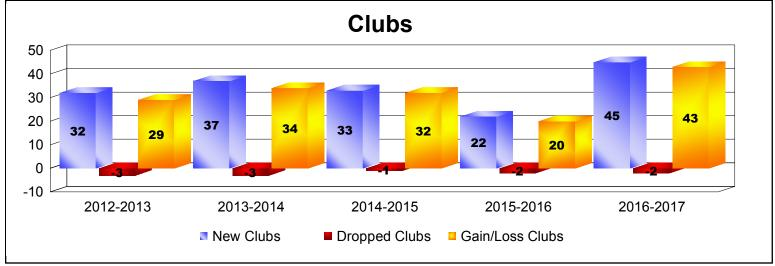
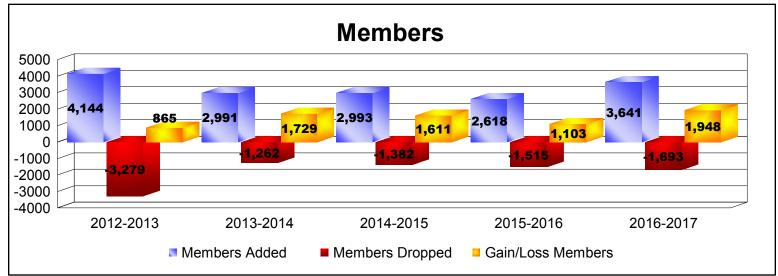
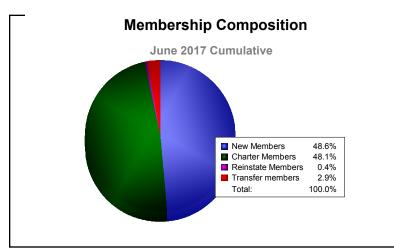
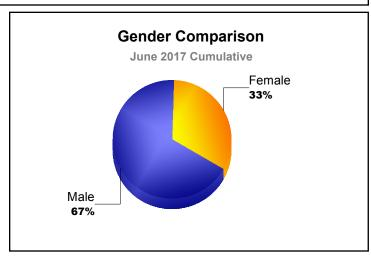
District 381 As of June 2017 Cumulative

Year	New Clubs	Dropped Clubs	Gain/ Loss Clubs	New Members	Charter Members	Reinstate Members	Transfer Members	Total Member Added	Total Members Dropped	Gain/ Loss Members
2012-2013	32	-3	29	870	948	2277	49	4144	-3279	865
2013-2014	37	-3	34	1467	1313	139	72	2991	-1262	1729
2014-2015	33	-1	32	1574	1248	46	125	2993	-1382	1611
2015-2016	22	-2	20	1752	810	10	46	2618	-1515	1103
2016-2017	45	-2	43	1770	1752	14	105	3641	-1693	1948
Average	34	-2	32	1487	1214	497	79	3277	-1826	1451









MBR0065 Page 1 of 1 7/21/2017 12:50:55PM